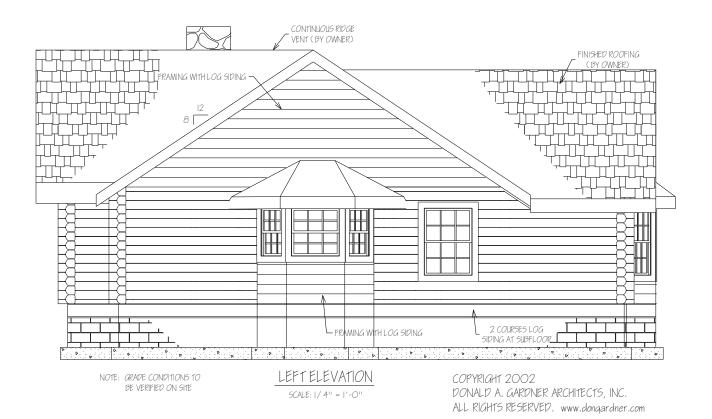


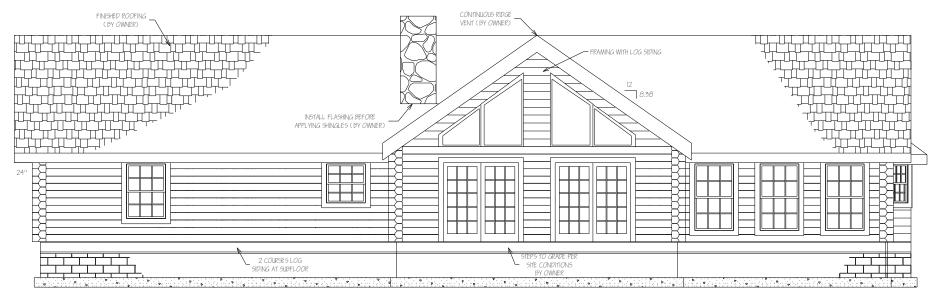
NOTE: GRADE CONDITIONS TO BE VERIFIED ON SITE

FRONT ELEVATION

SCALE: 1/4" = 1'-0"

COPYRIGHT 2002 DONALD A. GARDNER ARCHITECTS, INC. ALL RIGHTS RESERVED. www.dongardner.com



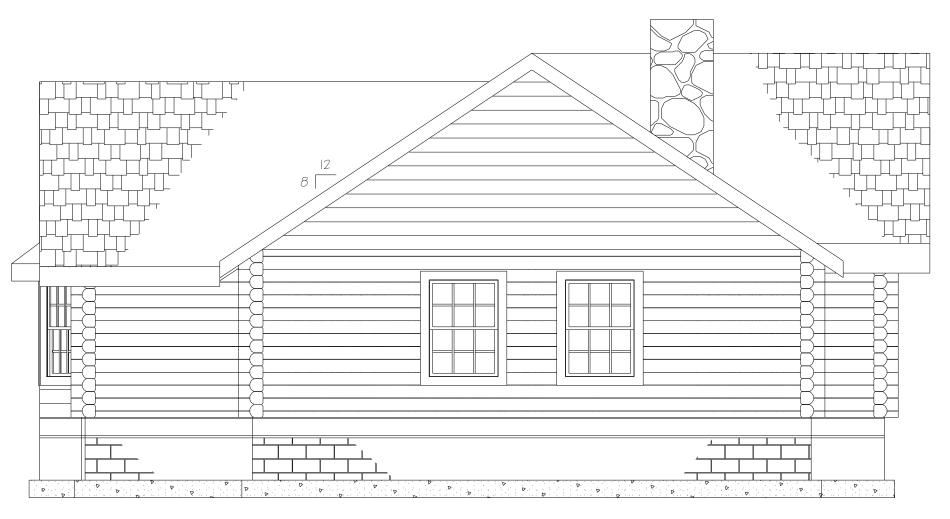


REAR ELEVATION

SCALE: 1/4" = 1'-0"

NOTE: GRADE CONDITIONS TO BE VERIFIED ON SITE

COPYRIGHT 2002 DONALD A. GARDNER ARCHITECTS, INC. ALL RIGHTS RESERVED, www.dongardner.com



NOTE: GRADE CONDITIONS TO BE VERIFIED ON SITE RIGHT ELEVATION

SCALE: 1/4" = 1'-0"

COPYRIGHT 2002 DONALD A. GARDNER ARCHITECTS, INC. ALL RIGHTS RESERVED. www.dongardner.com